



#### SpanSet is here for you:

Switzerland, Australia, Austria, Brazil, China, France, Germany, Hungary, UK, Indonesia, Italy, Poland, Spain, Taiwan, USA.

The SpanSet Group are world specialist in Height Safety, Lifting and Load Control, with fifteen operating plants across the world and the support of a global network of dealers.

SpanSet Australia is based in a modern, purpose-built factory in Emu Plains NSW and has been in operation for over 25 years.

The company's vast experience in height related work products provide the perfect background to develop an innovative range of height safety equipment, lifting slings and specialised work situation equipment.

For more information log onto:  ${\color{blue} www.spanset.com.au}$ 

















Subject to technical alterations. All rights reserved. No part of this catalogue may be reproduced or processed, duplicated or distributed using electronic systems in any form (print, photocopy, microfilm or any other procedure) without the written approval of the SpanSet company. This catalogue has been prepared with all due care; SpanSet accepts no liability for errors or omissions. 2012 by SpanSet Australia Ltd

# **Contents**

01	Height Safety	04-09			
	1600 Wind Tower Harness 3058E HD Lanyard 3055E HD Lanyard RedPro SKV Rescue Kit Exoset PPE Anchor Points	06 06 07 08 09	03	Load Control ABS 10T Rachet Rotor Blade Holder secutex® Tower Frames Tower Attachment Points (TA	16-19 18 18 19 20 APS) 20
<b>)2</b>	Lifting	10-15			
	Tower Attachment Point (TAPs Magnum-X Roundsling Vario J-Hook Lifting Beams Tuff Bucket Lifting Bags	12 12 12 13 14	04	Safety Managment Training Courses Consultancy Data Management - EPIS	<b>20-26</b> 24-25 26 24
	Safe Lifting Kits Exoset Lifting Points Supra Plus Roundslings	14 14 15	Oth	<b>er Services</b> More from SpanSet	<b>27</b> 27







## **HEIGHT SAFETY**

1600 Wind Tower Harness 3058E HD Lanyard 3055E HD Lanyard



## **Wind Tower Harness**

- Full body work restraint and fall arrest harness, with integral work positioning belt
- Front and rear fall arrest attachment
- Side-D work positioning attachment points on waist belt
- Adjustable at leg loops, shoulders, chest and waist
- Steel buckles and fittings high strength and carrion resistant
- Wide and supple providing increased comfort
- High strength and corrosion resistant
- Supplied with clear user instructions
- Individually serial numbered certification for traceability
- CE approved to EN361 and EN358.

Code: 1600-ERGO-RW-WIND



- Twin leg type lanyard
- Elasticised webbing construction
- 1.8 metres in length
- H1HD heavy duty and trip resistant snap hook at shock absorber end
- H3HD heavy duty and trip resistant scaffold hook on each free end
- Weighs 2770g.

Code: 3058E HD







# Single Leg Lanyard

- Single leg type lanyard
- Elasticised webbing construction
- 1.8 metres in length
- H1HD heavy duty and trip resistant snap hook at shock absorber end
- H3HD heavy duty and scaffold hook at free end
- Weighs 1630g.

Code: 3055E HD



## **HEIGHT SAFETY**

# RedPro SKV Rescue Kit EXOSET PPE Lifting Points



## RedPro SKV Rescue Kit

The Red Pro is a pre-assembled 125m kit that can be used for personal evacuation, assisted evacuation or rescue of a casualty from high or remote locations.

The kit comes complete with an anchor slings capable of attaching to a wide range of structures, all terminations are sewn for security, the descent device operates automatically at a constant speed requiring no input from the user and can also be used for raising a casualty if required.

This kit is commonly used by wind energy access technicians and general operators looking for versatility in a kit. The unit comes in a sealed weatherproof bag and a sturdy SKV box.


#### **Kit Contains:**

- Rope descent and rescue controller
- 125m rope
- 3 x Attachment slings
- 4 x RedPro Karabiners
- Edge protector
- Pulley
- Rope grab
- Concealed blade rope cutter
- Inspection tags
- Hard storage box with protective bag (vaccuum model bag optional).

CODE: REDPRO-SKV-125



the authorised Australia Ltd is Service Provider



# Exoset PPE Rotating Anchor Points

- Certified anchorage point for fall arrest
- Suitable for rescue and evacuation
- 360° swivel
- Loadable though 180°
- 1 person (M12) or 2 person (M16) versions available
- Longer threads for through holes also available
- Individually serial numbered for traceability
- CE approved to EN795.

Codes: XOPSR-00-08 to XOPSR-12-48







## **HEAVY LIFTING**

**Tower Attachment Points (TAPS) Magnum-X Roundsling Vario J Hook Lifting Beams** 







# **Tower Attachment Points** (TAP) and Vario TAP

- Universal lifting point for tower segments
- Simplifies and reduces rigging time
- For flange diameters from 2m to 6m
- Up to 100 tonne tower segments
- Factor of safety 5:1
- Weight 30kg
- Individually serial numbered for traceability
- 2006/42/EC

Code: TAP25/VTAP35



# Magnum-X Roundslings

- High performance lifting sling
- 10 to 250 tonne WLL
- High performance fibre core and sleeve
- 50% more compact than standard roundslings
- 50% lighter than standard roundslings
- High abrasion and cut resistance
- Individually serial numbered for traceability
- 20006/42/EC.

Code: MAG10000 to MAG250000



# Vario J Hook

- J hook for smooth lifting and turning of segments
- 40t or 60t WLL
- Remote fitting and release
- Eliminates flange loading pressure under rotation of tower segment
- Individually serial numbered for traceability
- 2006/42/EC.

Code: VJHOOK





# Lifting Beams

- For tower segments, tripods, monopiles, blades, hubs and nacelles
- FEM design capability for specific applications
- Designed and manufactured to EN13155
- 100% magnetic weld crack detected
- At least 2000 load cycle testing
- Individually serial numbered for traceability
- 2006/42/EC.

Codes: ST.05.01.01 to ST.05.03.06 and ST.15.05.06

## **LIGHT LIFTING**

Tuff Bucket Lifting Bags Safe Lifting Kits Exoset Lifting Points Supra Plus Roundslings





# Tuff Bucket Lifting Bags

Tuff Buckets are load rated lifting buckets used for lifting, hoisting, and transporting tools, equipment, and work supplies to service locations at heights. As a pioneer in rigging and lifting buckets, Tuff Bucket recognizes the importance of safety.

#### **Load Ratings - A Higher Standard**

- Engineered and performance tested to withstand 500% of its upright rated capacity without exhibiting signs of stress or failure
- The closable top of each Tuff Bucket is load rated to contain the buckets payload
- The Tuff Bucket closure will withstand 200% of the buckets rated capacity while upside-down.

Codes: TB25152/TB4151/TB5171



# Safe Lifting Kits

Limit manual handling injuries with this quick and foolproof, 2.1 hauling kit. For loads up to 50kg. Ideal for transferring tools into a wind turbine, crane, or any elevated structure.

- Drop proof auto lock function
- Available in 25m and 50m lift heights
- Factor of safety 7.1
- WLL 50kg
- Can be used with Tuff Bucket lift bags.

Codes: SLK-25, SLK-50



# **Exoset Lifting Points**

- Range of rotating eyebolts and attachment points for lifting
- Rotate through 360°
- Self-aligning to load direction
- No loss of WLL at any permissible angle
- Minimum safety factor of 4:1 in any direction
- Hand tighten by hex key for single lifts
- 2 year warranty
- Threads from M8 to M56
- Individually serial numbered for traceability.

Code: XOPSTR-00-08 to XOPSTR-20-48





# Supra Plus Roundslings

- High performance general purpose lifting slings
- 500kg to 10000kg WLL
- 0.5m to 60m EWL for Supra Plus
- High abrasion resistance
- At least 3 times longer life than standard slings
- Optional Secutex anti-cut protective sleeve
- Individually serial numbered for traceability
- EN 1492-1 or EN1492-2.

Code: SP1000 to SP8000





## **LOAD CONTROL**

ABS 10T Rachet 20040 secutex® Rotor Blade Holder

Tower Attachment Points (TAPS) Racks







# **ABS Ratchet Systems**

- High performance ratchet lashing systems
- Tension on and off function
- Patented Tension Force Indicator added security against unintentional over tensioning
- Epoxy coated for long working life
- Ergonomic pull down action handle available
- Available in 5t to 25t lashing capacity
- Individually serial numbered for traceability.

Codes: 20020/20035/20040

# **Rotor Blade Holders**

- Protects the blade during sea and road transport
- Simple to use with exchangeable inserts to accommodate different blades
- Stackable and lockable
- Individually serial numbered for traceability.

Code: Rotor Blade Holders





## secutex®

- The best way to protect lifting slings and lashing straps from abrasion and cutting
- Simple and quick to use.
- Prolongs working life
- Available to suit all size slings and lashings
- Individually serial numbered for traceability.

Codes: SF1-50 to SF1-30/SF2-50 to SF2-300/ SC-50 to SC300

## **LOAD CONTROL**

ABS 10T Rachet 20040 secutex®
Rotor Blade Holder

**Tower Frames** 

**Tower Attachment Points (TAPS)** 







# Tower, Hub and Nacelle Transportation Frames

Inappropriate lifting and unsuitable storage methods can often lead to costly damage which is ultimately avoidable.

During the journey from place of manufacture to place of assembly, heavy segments of turbine tower, large nacelles and extremely long rotor blades are moved back and forth and transported across long distances.

In doing so, they are not simply transported along well built streets; shipping and transportation to often difficult-to-access building sites must also be taken into account.

SpanSet's tower, hub and nacelle frames are:

- A simple way to transport and store items safely
- FEM designed
- All welds to TÜV Class E rating
- 100% magnetic weld crack detected
- Individually serial numbered for traceability.

Code: N/A

# Tower Attachment Points (TAPS)


- The Tower Attachment Point (TAP) was redeveloped for tower segments of up to 100 tonnes
- For ease of on and offloading and load securing
- Suitable for road and sea transportation
- Both long holes are slightly curved to match the radius of the tower, allowing mounting to almost any tower segment
- Factor of Safety 10:1
- Each individual TAP bracket has a load capacity of 25 tonnes at a maximum acceptable angle of 30° to the lifting device





- No need to remove during manufacture, transportation or installation
- TAP brackets are drop-forged and are made of high-quality heat-treated steel
- Saves hours of time per section, providing large cost savings
- Multiple lashing hooks can be attached to the TAP bracket simultaneously.
- Individually serial numbered for traceability.

Code: TAP25/VTAP35





## **SAFETY MANAGEMENT**

#### **Training Courses**



# Wind Access Rescue Technician

Module RE05

#### **Duration**

2 Days if candidate has obtained a Nationally Accredited Work Safely at Heights Statement of Attainment

3 Days including Work Safely at Heights

#### **Ratio of Trainers to Trainees**

1:6 2:10

#### Introduction

The course is designed to provide:

- The necessary skills to assess and plan a wind turbine rescue and how to make the casualty safe and remove them to the ground.
- The knowledge and skills to respond to a variety of rescue situations commonly encountered whilst working on wind turbines in areas such as the tower, yaw deck, nacelle, roof and hub.

#### **Pre-Requisites**

Students must have completed a Nationally Accredited Work Safely at Heights or Work Safely on Roofs Statement of Attainment PUAEME001A Provide Emergency Care

or

Current First Aid/CPR Certificate.

#### **Course Elements**

#### **Theory**

- Legislation
- Hazard analysis and risk assessment
- The importance of rescue provision
- Individual and team safety
- Rescue equipment
- Anchor points and rigging including edge protection
- Rescue techniques
- Casualty management
- Inspection and record keeping procedures

- Limitations of use and when to retire height safety and rescue equipment from service
- Strengths and characteristics of equipment
- Pre-use inspection, installation and use of work restraint techniques
- Pre-use inspection and use of single/twin leg fall arrest lanyards
- Pre-use inspection and use of fall arrest blocks
- Pre-use inspection and use of work positioning systems
- Understanding simple mechanical advantage.

#### **Practical**

- Pre-use inspection, correct fitting and adjustment of fall arrest harnesses and buddy checks
- Identification of supplied rescue kit(s) and its components
- Select and rig anchor points
- Demonstrate work positioning in conjunction with fall arrest
- Safe climbing using twin leg fall arrest lanyards
- Safe climbing using in-situ permanent ladder systems
- The deployment and practical use of a pre-rigged rescue kit to perform post-fall rescue and evacuation activities using a rescue kit containing an auto-locking descender and/ or a CRD to access a casualty and evacuate safely.



## SAFETY MANAGEMENT



#### **Training Courses**

#### **Assessment of Candidates**

Written theory assessment with multiple choice and short answer questions. Requires 100% pass mark for competency.

If a candidate gets a total score of less than 100% then the trainer will explore the candidates' knowledge of the topic. Where the candidate has a good knowledge of the topic the result may be amended.

Practical assessment requires candidates to prepare and respond to a rescue scenario by:

- Assessing the scene
- Performing various rescue and evacuation techniques
- Conclude rescue operations.

#### **Training Outcome**

Statement of Attainment as a:

- Wind Access Rescue Technician using the following units of competency:
  - PUAOHS001B: Follow Defined Occupational Health and Safety Policies and Procedures
  - PUASAR022A: Participate in a Rescue Operation

for all candidates who are successfully deemed competent

- ID card for all candidates.

SPANSET RECOMMEND RESCUE AND EVACUATION RETRAINING EVERY 12 MONTHS

SpanSet height safety and specialist access courses are designed to provide our clients with all the necessary information, instruction and training to operate both safely and efficiently.

However SpanSet understand that our clients may have specific training requirements for which set courses will not cater.

## Choosing the Right Module

Should this be the case, or you are unsure as to the correct course to choose for your particular application, our training department will be pleased to discuss these issues with you, or to arrange a site meeting at your convenience either on your site or at the SpanSet training school.

#### **Height Safety for Industry**

<b>Module HS01</b> Height Safety Theory	<b>Module HS02</b> Fall Arrest	Module HS03 Occasional Industrial Climber	Module HS04 Rooftop Safety/ Work Restraint
		Climber	' '

#### **Height Safety Management**

Module HSM01	Module HSM02	<b>Module HSM03</b>
Height Safety	Height Safety	Height Safety
Supervisor	Inspector	Manager

#### **Rescue and Evacuation from Heights**

Module RE01	Module RE02	Module RE03	Module RE04
Towers, Masts and	Rescue Systems	Tower and Pole	Vertical Rescue
Structure Rescue	Operator	Rescue	
Module RE05	Module RE06	Module RE07	
Wind Access Rescue	Swing Stage Rescue	Elevated Work	
Technician	and Emergency	Platform Emergency	
	Escape	Escape	

#### **Confined Space Training**

Module CS01	Module CS02	Module CS03	Module CS04
Enter a Confined	Breathing Apparatus	Non Entry Confined	Confined Space
Space		Space Rescue	Vertical Rescue
Module CS05			
Confined Space			

#### SAFETY MANAGEMENT

#### **Consultancy**



#### **Rescue Planning**

If you have selected a method of working that could result in a worker being suspended in a harness, for example fall arrest, or work positioning techniques, then you must consider the rescue implications.

Rescue for personnel suspended at height is an issue that needs addressing for workers, whether they are at 2m or 200m. Traditionally a great deal of emphasis has been placed on this area by those working in extreme environments and quite rightly so. It also applies however to areas that appear more straightforward, but in these areas it is seldom addressed.

Unconsciousness or death can occur to a suspended casualty even though they may not be injured after their initial fall. This is due to a decrease in the effective circulation of oxygenated blood around the body caused by a combination of factors, such as body position, compression by the harness and a lack of muscle pumping of venous blood. If the worker is able to move, or relieve the pressure points, then the side effects can be dramatically reduced.

However, in the case of an unconscious worker the side effects continue unchecked and rescue is the only option. The time it takes for this condition to affect a person can vary greatly, so having an effective solution at hand for a speedy resolution is essential.

There are several approaches to rescue provision, 1st Response Rescue, Emergency Response Teams and the Emergency Services, each approach having it's own merits and disadvantages. The rescue equipment can also take many different forms all with different levels of risk, training requirements, aptitude

and commitment. It is therefore important to identify the solution that is right for your application. In order to do this you must consider all the variables such as the equipment they are using, where they are using it and the capability of the users.

SpanSet Australia is an industry leader for the innovation of post fall rescue systems and training solutions. We offer a hierarchy of rescue solutions ranging from remote attachment to vertical descent rescue.

In this solution SpanSet training services has introduced our new one day nationally accredited RSO post fall rescue course that ensures workers can deploy and effectively conduct a post fall rescue in a vast number of different workplace scenarios utilising a preassembled rescue kit. This minimises down time and costs to our customers and helps company's WHS compliancy.

#### **Site Surveys**

SpanSet training services offer workplace site surveys in order to help their clients clearly identify particular site hazards for high risk activities such as working at heights and confined space work tasks.

In order to achieve this we listen to our clients and observe operations to gain a clear understanding of current work practices, policies and procedures as well as key objectives of the operating business and desired outcomes that need to be achieved.

A SpanSet specialist consultant can be a valuable partner to assist you in achieving a safer workplace.

#### **Work Procedure Safety Audits**

SpanSet training services offer safety audits on work environments, procedures, safe work method statements and worker behaviours for both industry and government.

Following the safety audit we produce a detailed report identifying areas of safety non compliance or opportunities for improvement.

In consultation with your organisation SpanSet can assist in the development and implementation of solutions to enhance your workers safety, and to maintain compliance with current WHS legislation.

#### **Equipment Evaluation**

SpanSet is committed to ensure our customers are using the correct equipment for their associated tasks. Too often we see equipment being utilised that is under rated for its intended use or not compliant to the relevant Australian or European standards.

By communicating with our customers from the procurement stage through to the training or implementation stages, SpanSet is able to ensure the right products are in place, without bias, to satisfy our customer needs in the most cost effective manner.

SpanSet's aim is to develop on-going partnerships with its customers to support existing products and to provide solutions to new challenges.

We will ensure that all equipment you are using complies with the relevant standards and fit for purpose.

# **OTHER SERVICES**



More from SpanSet

**ABS Ratchet Systems** 



**Lifting Solutions** 



**Height Safety** 



Webdogs



Gotcha™ Rescue Kits



Inspector App for iPhone and Android




Training



Authorised Australian RedPro Service Provider





#### **Head Office**

SpanSet Australia Ltd 13 Pullman Place (PO Box 164) Emu Plains NSW 2750

Phone: 02 4735 3955 Fax: 02 4735 3630

sales@spanset.com.au www.spanset.com.au

#### **Queensland Office**

Unit 7, 4 Henry Street Loganholme QLD 4129

Mobile: 0413 737 079

#### **North Queensland Office**

Mobile: 0435 795 186

#### **Victoria Office**

Unit 7, 101–103 Lambeck Drive Tullamarine VIC 3043

Mobile: 0413 737 076

#### **Western Australia Office**

Unit 1–2, 37 Tulloch Way Canning Vale WA 6155

Phone: 08 9455 7404 Fax: 08 9455 3477